

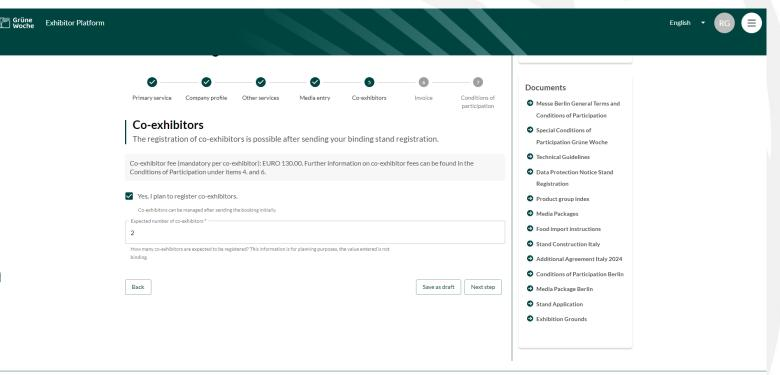
How to

Registration of co-exhibitors and relevance of editing the exhibitor profile



An overview for main exhibitors

- You have indicated the number of your planned co-exhibitors in point 5 of the stand registration in the exhibitor platform.
- Important: This entered value is NOT binding.
- On the following pages we present two options for registering co-exhibitors.
- You will also find information on the relevance of editing exhibitor profiles.





Data Protection Cookies Legal notice







How do you register co-exhibitors?

- 1. Log in to the <u>exhibitor platform</u> with your access data.
- 2. Open "My Bookings".
- 3. Open the booking details of your stand registration.
- 4. Click on "Add co-exhibitor now"

Booking details New	▼ Edit
Your next steps	
You can register co-exhibitors yourself or invite companies as co-exhibitors.	
Drimany convice	~
Primary service Company profile	~
Media entry	~
Co-exhibitors	~
Invoice	~
Conditions of participation	~



How do you register co-exhibitors?

5. Now choose between two options:

Option A: "Send invitation" **Option B:** "Fill in yourself"

Add co-exhibitor

Send an invitation email to companies who are to exhibit at your stand or register your co-exhibitors directly.

Send invitation

💉 Fill in yourself

To receive a template for your invitation e-mail, click on the "Co-exhibitor invitation template" button. Then send it to the companies that are to exhibit at your stand. After the co-exhibitor has completed the form, the registration will automatically be assigned to your stand registration. Please check the list of registered co-exhibitors regularly in the detailed view of the stand registration.

Please select the correspondence language:

🔿 German 🔿 English

Co-exhibitor invitation template

Option B: Fill in yourself



If you choose this option, you fill in the form for your co-exhibitor yourself.

> You know the procedure from your own stand registration.

Add co-exhibitor				Add co-ckrimbitor		
				Send an invitation email to companies who are to exhibit at your stand or register y	our co-exhibitors directly.	
Send an invitation email to companies who are to exhibit at your stand or register your co-exhibit	itors directly.					
Send Invitation	Fill in yourself			Send Invitation		Fill in yourself
0	00			0	Image: A start of the start	0
Company profile Medi	ia entry Conditions of participation			Company profile	Media entry	Conditions of participation
Co-exhibitor	na unita y			General Terms and Conditions of Participation The following Terms and Conditions of Participation are available for download.		
Please enter the details of the exhibiting company here.				Messe Berlin General Terms and Conditions of Participation		
Company/Institution *	Add co-exhibitor			Special Conditions of Participation Grüne Woche		
Please state the exact company name as well as the legal form	Send an invitation email to companies who are to exhibit at your stand or re	egister your co-exhibitors directly.		Technical Guidelines		
Street & house number *	- Send invitation		🖍 Fi	With the submission of your stand registration you accept the Grüne Woche exhibition Trade Fairs and Exhibitions. Place of performance and court of jurisdiction: Berlin, Ger	n terms and conditions, the Technical Guidelines and many. *	General Terms and Conditions of Participation for Messe Berlin
				Data protection		
Postcode *				Information on data processing and your rights can be found in the Information	pursuant to the EU General Data Protection Re	gulation (GDPR) for the exhibitor stand registration.
For countries or regions without a postcode, please enter the digit zero.	Ø	2		Information pursuant to the EU General Data Protection Regulation (GDPR) for Exhibitors		
Town *	Company profile	Media entry		Marketing		
Country *	Product groups / exhibits			Consent to the transfer of personal data to partner companies for advertising an	d marketing purposes	
	Please indicate with which products the company will be presenting at the	ne fair. Select at least 1 items.*		Our partner companies are available to provide support for the exhibitor's presence at the trade fai and can be revoked at any time. Please note the attached information according to EU-General data		r the forwarding of personal data to our partners. Your consent is voluntary
Website				I consent to Messe Berlin GmbH Messedamm 22, 14055 Berlin, Germany e-mail: cent	tral@masse_barlin de sending my contact details i e	my name, telephone number, e-mail address, fax number and the
	Add item			 exhibitor's address and other details I have specified in the registration, to partner content technical services for the preparation and execution of the exhibitor's trade fair partici- 	spanies so that they can offer me additional services	in their own name such as, sponsoring and marketing as well as
Main contact Please enter the main contact for all coordination regarding the trade fair participation here.	Exhibitor from the sector			this consent at any time with effect for the future. An e-mail message to igw@messe-b		iga, outer activities providers may be deded to this last rearrier one
Please enter the main contact for all coordination regarding the trade fair participation here.						Can
	Please indicate in which sector the company is active.					
	Exhibitor from the sector *			•		
	Multiple selections are possible.					
	Back			Next step		
				Cancel		



Option A: Send invitation

If you select this option, you will send an invitation link from the platform <u>directly</u> to your coexhibitors. To do this, follow the instructions in the platform.

They then complete the application as co-exhibitors themselves.

Add co-exhibitor

Send an invitation email to companies who are to exhibit at your stand or register your co-exhibitors directly.

🔀 Send invitation

🗡 Fill in yourself

To receive a template for your invitation e-mail, click on the "Co-exhibitor invitation template" button. Then send it to the companies that are to exhibit at your stand. After the co-exhibitor has completed the form, the registration will automatically be assigned to your stand registration. Please check the list of registered co-exhibitors regularly in the detailed view of the stand registration.

Please select the correspondence language:

🔘 German 🔘 English

Co-exhibitor invitation template

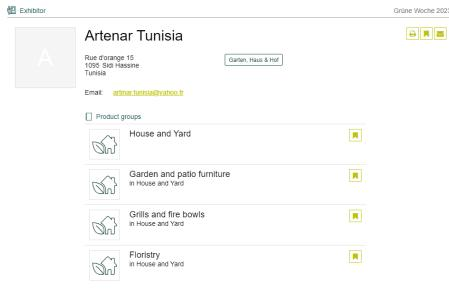
The co-exhibitor will then appear in your booking details.

Cancel



Why is profile editing important?

- Every main and co-exhibitor receives a editing link for their <u>exhibitor profile</u> in our online exhibitor list. You can use all editing options here.
- This entry is visible to everyone on our <u>website</u> and our app (<u>iOS | Android</u>).
- The automatically available basic entry contains the following information from the stand registration:
 - Your exhibitor name, contact details and the selected product groups



IMPORTANT: The basic entry does not contain any information about your products or additional

content about your trade fair appearance!

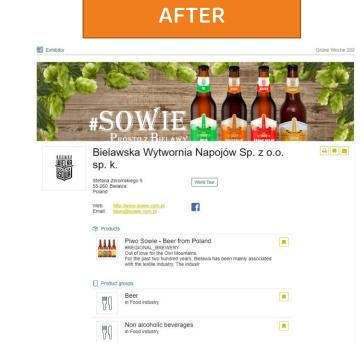
For example, if you offer chocolate and a visitor searches for "chocolate" in our directory, you will not be displayed as an exhibitor because this information is missing from your profile.



Why is profile editing important?

- With a full exhibitor profile, you will attract more attention and visibility among Grüne Woche visitors!
- Complete your profile with additional information e.g. links to promote your online store, social media channels, profile photo, videos, description texts and added products.

Artenar Tunisia	
Rue d'orange 15 1095 Sidi Hassine Tunisia	
Email: artinar.tunisia@yahoo.fr	
Product groups	
House and Yard	
Garden and patio furniture	
Grills and fire bowls in House and Yard	
Floristry in House and Yard	



YOUR BENEFITS:

- ✓ Stand out in the list of exhibitors!
- Also reach visitors by searching for products!
- ✓ Inspire guests and journalists to visit your stand!
- ✓ Use the visibility over 365 days to boost your post-fair business!
- ✓ And all this at no extra cost!